

How to get i-Connect reports and respond to ad-hoc requests for information  $\mathsf{v5}$ 



# **Table of Contents**

Revision History	4
Introduction	5
Who to Contact	5
Reports	5
Viewing Reports	5
Generating Reports	7
Submission History	8
Viewing History	9
Strain Cost Calculation Quotations	10
Employer Permissions	10
HR User Dashboard	12
Requesting Quotation Reports	12
Making A Request	13
Employer Level Request	13
Member Level Request	13
Requested Reports	15
Email Alerts	16
Successfully Submitted	16
Error Processing Request	17
Report Ready	17
Viewing the Report	18
Report Status	18
Requested	18
Failed	18
Available	19
Expired	19
Member Document Submission	20
Overview	20
Processing Leavers	22
View Document History	22
Capturing McCloud Final Pay Data	24
Background	24
Eligibility Criteria	24
Submission Processing	24



Daily Checks	24
McCloud Final Pay Screen	24
Submitting Final Pay Data for a Member	25
Overdue Tasks	26
Employer User Email Notifications	27
Final Pay Submission that Fails	28
Final Pay	30
Background	30
Eligibility Criteria	30
Final Pay User Role	30
Submitting Final Pay Data for a Member	30
Overdue Tasks	33
Employer User Email Notifications	33
Payroll Submission History	34
Want to Know More?	35
Appendix 1 - Contributions Reconciliation Report	36
Report Fields	36

How to get i-Connect reports and respond to ad-hoc requests for information v5



# **Revision History**

Vsn	Date	Updated By	Approved By	Details of Amendment
1.00	31/10/2016	P Stocks	C Lewis	First release
2.00	13/06/2018	K Pridgeon	J Dale/E Fisher	Rebrand
2.01	04/07/2018	J Dale	C Lewis	Updated with rebranded images
2.02	01/07/2019	J Dale	C Lewis	Genesee release update
4.00	29/05/2020	J Dale	C Lewis	Hudson release update
5.00	07/02/2024	C Lewis	l Baker	Rebrand and Update to the Wye release



# Introduction

i-Connect is a service that helps to manage the transfer of employee information from payroll administrators to pensions administrators.

As part of this transfer process, i-Connect automatically produces reports. You can also request reports.

i-Connect also enables the transfer of the following additional information:

- Request for Strain Cost information
- Uploading member documents
- Submitting Final Pay for leavers

This guide provides details of these reports and how to request or provide additional information.

# Who to Contact

If you have any questions about using the i-Connect service, please contact your pension fund.

# Reports



**Reports icon – i-Connect Dashboard** 

i-Connect provides you with a set of reports containing additional information for each file upload. All reports are retained for one month, after which they will be automatically deleted. If you wish to keep the reports for longer, you can save them by downloading them to your network.

# **Viewing Reports**

Select the **Reports** icon on the **i-Connect Dashboard** from the **Menu** banner. Select **Auto Generated Reports** to display the auto generated reports that are currently available.



### Auto Generated Reports tab

How to get i-Connect reports and respond to ad-hoc requests for information  $\mathsf{v5}$ 



Generate Report Auto Generated Reports								
Auto Generated Reports								
Below are all auto generated reports that are currently available for download. Reports will be available to download until their expiry date.								
Report Template	Payroll	Date Generated	Generated By	Expiry Date	Status			
Submission Contributions Summary Report	Monthly	09-10-2023 14:02:21	employeruser	06-11-2023	Available	Download Report		
Matching Report	Monthly	09-10-2023 14:01:38	employeruser	06-11-2023	Available	Download Report		
Matching Report	UDC Monthly	05-10-2023 14:01:46	demoaa	02-11-2023	Available	Download Report		



The following reports are available:

Report	Description			
Contribution Reconciliation Report - Manually Generated	This report provides a breakdown by Scheme, Employer, Payroll and Payroll Period, for the financial values included in the data submissions. Please refer to Appendix 1 to see the information included in this report			
Submission Transaction Report - Manually Generated	This report provides a breakdown of each i-Connect event by Scheme, Employer, Payroll and Payroll Period. Totals are provided for the following items:			
	Members Submitted			
	Members Omitted			
	Events Completed			
	Events in Error			
	Suppressed Events			
	Event Totals			
Submission Error Report - Manually Generated	This report enables Administering Authorities to collate all Event Errors in a convenient CSV (comma- separated values) format, by Scheme, Employer, Payroll and Payroll Period. Totals are provided for the following items:			
	Members Submitted			
	Members Omitted			
	Events Completed			
	Events in Error			
	Suppressed Events			
	Event Totals			
Matching Report – Automatically Generated	This report provides details of all matched members for the selected payroll. It is automatically generated at the end of the matching process.			
Contributions Summary Report – Automatically Generated	This report provides a breakdown of the employee and employer contributions that have not been updated on the target system due to either validation or event errors. Your fund will use this to balance contributions.			



# **Generating Reports**

You can generate the Submission Transaction, Submission Errors, and Contributions Reconciliation reports if you have the Administering Authority, Manager or Reporter role.

Select the **Generate Report** button to generate one of the three manually generated reports.

HDA-Live : Uttlesford District Council : Monthly • Enter Full NI Number Member Search									
Generate Report Auto Generated Reports									
Generate Report									
To generate a new report, select	the type of report you want from the menu below.								
Report Name	Please Select	<b>▽</b>							
	Please Select Submission Transaction Report Contributions Reconciliation Report	ted, part of Heywood Analytics. All Rights Reserved.							
	Submission Errors Report	_ookie Pelicy							

Generate Report page

Select the relevant report to navigate to the **Report Parameters** page and enter a date selection in the **Payroll Period From** and **Payroll Period To** fields.

Generate Report			
To generate a new report, select	the type of report you want from	the menu below.	
Report Name	Contributions Reconciliation Report		~
Payroll Period From	01-04-2022		
Payroll Period To	31-03-2023		
Employer / MPP	Nothing selected	•	
Generate Report	Select All Altrincham Town Council JD Payroll Services South Hale Dist Council Timperley Parish Council Trafford Park Trust Uttlesford District Council	Deselect All	ioftware Limited, part of Heywood Analytics. All Rights Reserved. <u>Cookie Policy</u> Version: 2023.5.23

Generate Report page

The **Employer** combo box has a search facility. Enter the first couple of letters in the search box and i-Connect will perform a contains search.

How to get i-Connect reports and respond to ad-hoc requests for information v5



Nothing selected	
jd	
Select All	Deselect All
JD Payroll Services	

Search box

Finally, select one or more employers. You can use **Select All** or make random selections to do this, and then select the **Generate Report** button.

The CSV file will be automatically downloaded by your browser. Select the download notification or go to your downloaded files to open the file. Excel will launch automatically.

Select a report, complete the input parameters, then select the **Generate Report** button.

Generate Report			
To generate a new report, select t	he type of report you want from the me	nu below.	
			Assigned Linked Employers
Report Name	Contributions Reconciliation Report	~	JD Payroll Services
			The Willows School
Payroll Period From	01-04-2022		<ul> <li>Park Road School</li> </ul>
			Blessed Thomas Holford
Payroll Period To	31-03-2023		AGSB     AGGS
			Brooklands Primary School
Employer / MPP	JD Payroll Services	•	Cloverlea Primary School
			<ul> <li>Stamford Park Primary School</li> </ul>
			<ul> <li>Well Green Primary School</li> </ul>
Generate Report			<ul> <li>North Cestrian School</li> </ul>

#### **Generate Report page**

The output format for each report is CSV.

The CSV file will be automatically downloaded by your browser. Select the download notification or go to your downloaded files to open the file. Excel will launch automatically.

# **Submission History**

The **History** page displays details of previous i-Connect member matching, synchronisation, and business-as-usual uploads for the selected payroll.



©Heywood Limited trading as Heywood Pension Technologies www.heywood.co.uk | Last updated 07/02/2024 | External

How to get i-Connect reports and respond to ad-hoc requests for information v5



# **Viewing History**

Select the expand chevron v to expand the view and display further details for the selected submission. You can select the expand chevron again to contract the view.

#### **Payroll Submission History**

l	This page shows the history of file uploads for the selected payroll.								
l	File Name	Period End Date	Expected Submission Date	Submission Date	Submission Type	Status			
l	1C.BAU_30042023_Monthly.csv	30-04-2023	27-04-2023	09-10-2023 14:01:57	Payroll Upload	Complete	~		
l	1C.BAU_30042023_Monthly.csv	30-04-2023	27-04-2023	09-10-2023 14:01:55	Member Employment Checking	Complete	~		
l	Synchronisation	30-04-2023	27-04-2023	09-10-2023 14:01:41	Synchronisation	Complete	~		
l	member_match.csv	30-04-2023	27-04-2023	09-10-2023 14:01:12	Member Matching	Complete	~		

### **Payroll Submission History page**

#### **Payroll Submission History**

This page shows the history of file uploads for the selected payroll.

ile Name	Period End Date	Expected Submission Date	Submission Date	Submission Type	Status
.BAU_30042023_Monthly.csv	30-04-2023	27-04-2023	09-10-2023 14:01:57	Payroll Upload	Complete
Ibmission Statistics					
otal Number of Payroll Members Tracked by	i-Connect			20	
mitted Payroll Members (present on a previ	ous submission, and no leaver ever	nt processed)		0	
Payroll Members Submitted	20	Payroll Members in Error	0	Accepted for Processing	20
Pay Summary		Contributions This Period		Contributions Year To Date (YTD)	
Pensionable Pay (Period)	£56,737.37	Employee Main Contributions	£3,964.16	Employee Main Contributions	£5,904.78
Main CARE Pay (YTD)	£56,737.37	Employee 50/50 Contributions	£45.86	Employee 50/50 Contributions	£45.86
50/50 CARE Pay (YTD)	£0.00	Employer Contributions	£8,510.50	Employer Contributions	£15,153.73
		Add Conts/ARCs	£0.00	Add Conts/ARCs	£0.00
		Shared Cost APCs	£336.03	Shared Cost APCs	£336.03
		Employee APCs	£112.01	Employee APCs	£112.01
		Secondary Contributions	£1,000.00	Secondary Contributions	£1,000.00
				AVCs	£78.96
Employer Overall Contribution Rate (Period)	15%	Expected Employer Contributions (Period)	£8,510.61	Expected Employer Payments (YTD)	£22,552.41
View schedule of rates		Difference	-£0.11		
	·	Total Payments Due (Period)	£13,968.56	Total Payments Made (YTD)	£13,968.56
				Difference between Payments Made and Expected (YTD)	-£8,583.85
		Total Payments Provided (Period)	£13,968.56	Reason for difference (if given)	
		Payment Difference	£0.00		

Payroll Submission History page – expanded details

How to get i-Connect reports and respond to ad-hoc requests for information v5



Events	Total	Pending		Submitted	Complet	ed	Failures	Errors	Suppressed	Progress	
New Starter	1	0		0 1			0	0	0		
Opt In	0	0		0	0		0	0	0		
Service	7	0		0	0		0	0	7		
Salary	20	0		0 20 0		0	0	0			
Contributions	20	0		0 20 0		0	0	0			
Additional Contributions	2	0		0 2 0		0	0	0			
CARE Pay	20	0		0 20 0		0	0	0			
Service Break	0	0		0	0		0	0	0		
Member Details Update	3	0		0	3		0	0	0		
Member Address Update	1	0		0	1		0	0	0		
Works Address Update	1	0		0	1		0	0	0		
Opt Out	0	0		0	0		0	0	0		
Leaver	0	0		0	0		0	0	0		
1C.BAU_30042023_Monthly.csv	30-04-2023		27-04-2023			09-10-2023 14:0	1:55	Member Employmer	t Checking	Complete	~
Synchronisation	30-04-2023		27-04-2023			09-10-2023 14:0	1:41	Synchronisation		Complete	~
member_match.csv	30-04-2023		27-04-2023	I.		09-10-2023 14:0	1:12	Member Matching		Complete	~

Events in the submission

### **Strain Cost Calculation Quotations**

This i-Connect feature enables employers to request and receive strain costs for employee early retirement or redundancy options. These enhancements remove the need for manual calculation processing by the Administrating Authority.

### **Employer Permissions**

To allow you to be able to request strain cost calculations, we have introduced a new user role that can be assigned to employer users.

This role is named Human Resources (HR) and can be added to an employer user account either at the time of creation or later by editing the user role.

w	vajahat.khi	alid@aquilaheyw
	y only gra t and pas	ant the new us sword.
3		
2		
2		
כ		
כ כ כ		

Create User page – Human Resources role

©Heywood Limited trading as Heywood Pension Technologies www.heywood.co.uk | Last updated 07/02/2024 | External



Only an Administration Authority user can assign the HR role to an employer user account. This role can also be used in conjunction with other roles on the user's account.

Please note that the new HR role will automatically inherit the Reporter role if not already assigned to the current user.

### **i-Connect Reporting and Communications Guide** How to get i-Connect reports and respond to ad-hoc requests for information v5



# HR User Dashboard

We have introduced a new dashboard for if you only have the HR role on your account.

If a HR user has already requested a report, this dashboard will include a table listing those requests with additional details, the status, and the option to download.

The table will also include the expiry date of the report. After 28 days, the report will no longer be accessible, and you will need to generate it again if required.

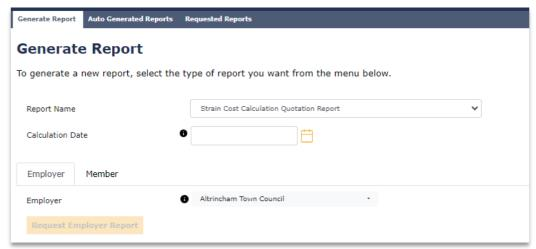
A **Request New Report** button has been added to allow HR users to make a report request for strain cost calculations.

			random@gmail.com	ñ	My Account	Contact Us	Logout
GMPF-Live : Location A042	GMPF-Live : Location A0428 : A0428 -						
Payroll Dash	board						
Employer	Reports	History					
Manage employers and payrolls	Generate and view reports	View submission history					
Requested R	eports						
Request New Report	Request New Report						
You have no reports c	You have no reports currently available.						

### Payroll Dashboard

# **Requesting Quotation Reports**

The **Strain Cost Calculation Quotation** report request functionality allows you to request the report for the employer as a whole or specify which members you want to appear in the report.



Generate Report page



### Making A Request

To request the report, select the **Strain Cost Calculation Quotation** report from the **Report Name** drop-down list on the **Generate Report** screen. Then, enter the calculation date in the **Calculation Date** field.

Generate Report Auto Generated Reports R	lequested Reports					
Generate Report						
To generate a new report, select the ty	ype of report you want from the menu below.					
Report Name Calculation Date	Strain Cost Calculation Quotation Report					
Employer Member						
Employer 0	Altrincham Town Council -					
Request Employer Report						

### Generate Report page

Select either the **Employer** tab or the **Member** tab.

### **Employer Level Request**

This screen will automatically populate the **Report Name** field with the *Strain Cost Calculation Quotation Report* option.

The **Calculation Date** field will need to be completed with the date that the calculation will run to. This should be the proposed date of leaving. The calculation date can be any date past, present, or future.

You will also need to select the employer that the strain cost calculation relates to. This list will populate with all employers that you have access to. Only one employer can be selected per request.

Once all fields are complete, you can request the report by selecting the **Request Employer Report** option. Any fields that have not been completed correctly will be highlighted in red with an error message.

### Member Level Request

Enter the member's National Insurance number into the search bar. When entering multiple National Insurance numbers, they must be separated by spaces or commas. Select the **Search** button.

How to get i-Connect reports and respond to ad-hoc requests for information v5



Generate Rep	oort
To generate a new repo	ort, select the type of report you want from the menu below.
Report Name	Strain Cost Calculation Report
Calculation Date	18-01-2023
Employer Member	
Enter one or more NI Numb	bers to search. Multiple NI Numbers must be separated with spaces or commas
Enter full NI number(s)	Search
0 Member(s) selected	Clear List
Request Member Repor	

Generate Report page

Your results will be displayed on a table showing the members' details. Select the **Add** button to add the member to the report.

Employer	Member					
nter one or mor	e NI Numbers to search. Multi	ple NI Numbers must be se	eparated with spaces o	r commas		
AT153464C						Search
l result(s) four	d					
l result(s) four NI Number	d Employer Name	Payroll Name	Payroll Ref	Period End Date	Status	Select

### Generate Report page

You can remove the members from the report one at a time by selecting the **Remove** button. Alternatively, select the **Clear List** button to remove all members at once.

3 member(s) sel	lected Clear	List				
NI Number	Employer Name	Payroll Name	Payroll Ref	Period End Date	Status	Select
AT153464C	Location A0026	Payroll3513	9736302	31 March 2022	Active	Remove
BG191612A	Location A0026	Payroll3513	5503602	31 March 2022	Active	Remove
JA010338C	Location A0026	Payroll3513	9453956	31 March 2022	Active	Remove
Request Member Report						

### Member selection results

**Note:** This window will also appear when requesting the **Employer Strain Cost** report.

How to get i-Connect reports and respond to ad-hoc requests for information v5



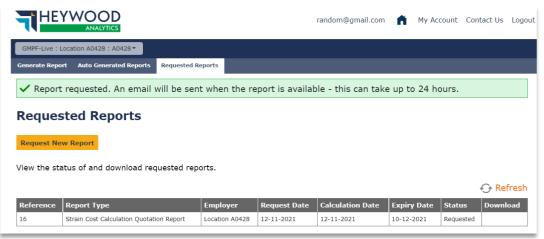
Employer	Member						
nter one or i	Confirm Strain Cost Report						
JA010338C result(s) f	<ul><li>By requesting this report you are confirming that you agree to the following:</li><li>I have the authority to create this strain cost report.</li></ul>						
A010338C	The figures provided are for illustration purposes only. Please contact the Fund before instigating a formal process.						Add
member(s	I confirm that I have	read and accept the	terms stated abo	ve.			
VI Number (T153464C	Confirm and Request Re	port				t Io	ve
G191612A	Location A0026	Payroll3513	5503602	31 March 2022	Active	Remo	ve
40102200	Location 4000C	Devenil 2512	0452056	01 March 2000	Activo	n	

Confirm Strain Cost Report window

You will then be taken to the **Requested Reports** screen which lists the newly requested report and other reports you have requested.

### **Requested Reports**

A green success message will appear at the top of this screen to notify you that the operation was successful. Strain Cost Calculation Report requests may take up to 24 hours to complete.



**Requested Reports page** 

If you attempt to request a report using the same options of a report requested on the same day, you will see an error message stating that the report has already been requested.

How to get i-Connect reports and respond to ad-hoc requests for information v5



Generate Report Auto Ge	enerated Reports Requested Reports
(i) This report has	already been requested. Please view 'Requested Reports' to see current status of Request.
Generate Rep	port
•	port, select the type of report you want from the menu below.
Report Name	Strain Cost Calculation Report
Calculation Date	12-11-2021
Employer 0	Location A0428
Request Report	

Generate Report page error message

### **Email Alerts**

After requesting a Strain Cost Calculation report, you will receive a series of notification emails.

### Successfully Submitted

Once the request has been successfully submitted, you will receive an email notification to confirm that this request is now being processed.

This email contains relevant information regarding the request, including details such as the request reference. There is also a link back to the **Requested Reports** page if you want to view other reports or check the status of other requests.

Your Strain Cost Calcul Authority.	ation Report request has been successfully submitted to your Administrating
	ation Reports can take up to 24 hours to process. You will receive an email when download. You can also check the status of your request on the <u>Requested Reports</u>
Request Summ	ary
Admin Authority	DEVLG
Employer	Location 99920
Report Type	Strain Cost Calculation Quotation
Requested	15 Nov 2021
Reference	1
Status	Requested
Copyright © 2021 <u>i-Connect</u> Soft	ware Limited, part of Heywood Analytics. All rights reserved.

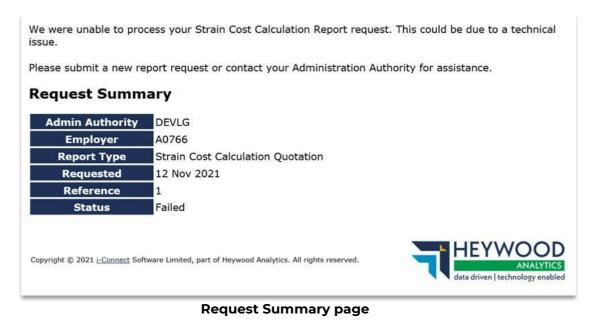
**Request Summary page** 

How to get i-Connect reports and respond to ad-hoc requests for information v5



### Error Processing Request

If, for any reason, there has been an issue processing your calculation request, you will receive a notification to confirm the request has failed.



There are three scenarios where a request may fail to process:

1. Altair is offline.

If this is the case, run the request again when Altair is available.

2. Strain Cost Excel Template has not been configured.

If this is the case, you must set up the template following the guidance in the i-Connect Administering Authority Guide – Strain Cost Calculation Quotations – Excel Template Setup.

3. There are no eligible members.


Although unlikely, the Admin Authority will inform you that there are no eligible members for the report you have requested.

### **Report Ready**

Once the request has been successfully completed and the report generated, you will receive an email confirming this is complete and available to download. This email contains a link to i-Connect to download the report and alerts you of the date the report will be available until.

How to get i-Connect reports and respond to ad-hoc requests for information v5





**Request Summary page** 

### Viewing the Report

Once the generation of the report is complete, and if the expiry date of the report has not been reached, you can download the report from your dashboard or the

### Requested Reports screen.

You can use the **Download** option in the right-hand column to access the generated report. This will download the report in CSV format.

The data in the report displays the details of the employees and associated details and costs. The output will match those from the ICSTRAIN Excel Document Template.

### **Report Status**

In both the HR dashboard view and **Requested Reports** screen, the table includes a **Status** column. This reflects the status of the requested report and provides context specific information.

### Requested

A status of *requested* means the report has been requested and is currently queued for processing.

### Failed

A status of *failed* means there has been an issue with processing the request.

A failed status will be accompanied by a red notification icon, including some tooltip



information text stating: There was a technical issue with your request, please resubmit. If the issue persists, please contact your Administrator.

This text will display when you hover over the notification icon.

### Available

A status of *available* means the request has been processed correctly and is ready to be downloaded. An option to download the report will appear in the adjacent **Download** column.

### Expired

A status of *expired* means that today's date has passed the expiry date listed. **Strain Cost Calculation** reports are only available for 28 days after generation.



# Member Document Submission

### Overview

This feature allows you to securely upload documents, for active members and leavers, electronically from i-Connect to the member's **Document List** in Altair. You will be able to upload documents via the **Member Search** function in the main i-Connect navigation bar.



The following document types are permitted:

- PDF
- Doc
- Docx
- RTF
- ODT
- TXT
- TIF
- TIFF
- JPG
- JPEG
- PNG
- HEIC
- CSV
- XLS
- XLSX

Identify the member by entering the NI Number in the **Member Search** box and selecting the **Member Search** button. The search results will display the latest payroll submissions for the relevant member. Select the corresponding payroll reference and then choose either the **Upload Active Member Documents** or **Upload Leaver Document** button, depending on the reason for the submission.

How to get i-Connect reports and respond to ad-hoc requests for information v5



Member Search						
1 result(s) for UD040008A	k					
Employer Name	Payroll Name	Payroll Reference	Period End Date	Target System Name	Status	
Uttlesford Distric Council	ct Monthly	40008	30 April 2023	HDA-Live	Active	
Upload Active Member	Documents Upload Leaver Docum	View Document History				

### Member Search page

A window will appear to guide you through document upload process.

Member Search		
1 result(s) for UD040008A Employer Name Uttlesford District Council Upload Active Member Document	Payrol       Name       Payrol Reference       Period End Date       Tareet System Name         Mon       Upload Active Member Documents       ×         You are about to start uploading active documents for member UD040008A linked to Payroll Reference 40008.       Step 1- Select Reason         Reason For Active       Estimate Request       •         Step 2- Add Documents       All documents must be attached to before you can proceed	Status Active
	Estimate Request Choose Files	

Upload Active Member Documents window

Select the reason for upload from the **Reason For Active** selector box. i-Connect will then prompt you to upload the relevant document(s).

Member Search		
1 result(s) for UD040008A	II Name Payroll Reference Period End Date Target System Name	
Employer Name Payro Uttlesford District Mor Council	Upload Active Member Documents ×	Active
Upload Active Member Documents Up	You are about to start uploading active documents for member UD040008A linked to Payroll Reference 40008. Step 1- Select Reason Reason For Active Estimate Request	
	Step 2- Add Documents All documents must be attached to before you can proceed	
	Estimate Request Choose Files AL000002A 9950002 Estimate Request .docx	
	Upload	

**Upload Active Member Documents window** 

©Heywood Limited trading as Heywood Pension Technologies www.heywood.co.uk | Last updated 07/02/2024 | External



Select the **Upload** button to submit the document(s) to Altair. A message will appear on the **Member Search** page with a status update.

### **Processing Leavers**

Select the **Upload Leaver Documents** button to notify your Administering Authority of a leaver. Select a **Reason for Leaver** from the selector box. You will then be prompted to enter a date in the **Date of Leaving** field and to upload the relevant documents your administering authority have requested.

N	1ember Search				
			Upload Leaver Documents	×	
	1 result(s) for UD040008A				
Γ	Employer Name	Payrol	You are about to start uploading leaver documents for member UD040008A linked to Payroll Refer 40008.	ence	Status
	Uttlesford District		Step 1- Select Reason		
L	Council	Mon	Reason For Leaver III Health v		Active
			Step 2- Select Date Member Is Leaving		
L	Upload Active Member Documen	its Up	This is the last date the member is employed.		
Ŀ			Date of Leaving is mandatory and cannot be more than one year in the past or more than six months in the future		
_			Date of Leaving 30-04-2023	l	
			Step 3- Add Documents All documents must be attached to before you can proceed		
			Birth Certificate Choose Files AL000001A 9950001 Birth Cert.jpg		
			Leaver Notification Choose Files AL000001A_9950001 Early_Retirement_Form.xls.pdf		
			Ill Health Report Choose Files		
			U)	pload	

Upload Leaver Member Documents window

If the member's status in Altair is already an *Undecided Leaver* or *Leaver* at the point of submission, their status will not change.

### **View Document History**

To check on the progress of the submission, select the **View Document History** button within the relevant **Member Search** result to bring up a list of all submission attempts for that Member/Payroll. Once a submission is complete, the **Document Status** will change to *COMPLETE*.



		cument Histor	v		×				
Emplo		ument mistor	У		.0				
ltair Me	Complete docu	ment upload history for	member JA708276	Iinked to Payroll Ref	erence 1555955.				
29440	Document	Reason for Upload	Uploaded By	Date Uploaded	Document Status				
	IEAVER	leaver	iconnectuser1628	2023-10-09	PROCESSING				
	ACTIVE	active	iconnectuser1628	2023-10-09	PROCESSING				
reak Li									

**View Document History window** 



# Capturing McCloud Final Pay Data

# Background

This feature enables you to provide the fund with a final pay figure for those employees who are eligible for the McCloud remedy.

The fund will assign a new McCloud Final Pay role to enable you to submit Final Pay data. You will receive email notifications when Final Pay data is due or overdue for an eligible member.

# **Eligibility Criteria**

The McCloud remedy sets three main criteria to determine eligibility:

- 1. That the member is active.
- 2. That the member is included in the latest submission.
- 3. That the member is  $64 \frac{1}{2}$  years-of-age or over.

# **Submission Processing**

Processing has been added to the Member Employment Checking phase of the submission. For both OLR and CSV submissions, members who are not new starters and meet the above eligibility criteria will have their date of birth, surname and forename stored in i-Connect so that their McCloud final pay data can be collected. This data will be archived 60 days after the McCloud Final Pay Task has been completed.

# Daily Checks

Daily i-Connect will check for members who meet the eligibility.

# **McCloud Final Pay Screen**

A new screen is displayed if you have the McCloud Final Pay role that will summarise any current members who are eligible for the McCloud remedy and need their Final Pay data collecting. To open the data view, select **History** > **McCloud Final Pay Submission** from the **Payroll Dashboard**.

How to get i-Connect reports and respond to ad-hoc requests for information v5



		Submiss	SIOII						
Connect search	es for members	that are elig	ible for the	McCloud rei	medy on a daily ba	isis and	adds matches to the	e table	below.
					check the 'Ready to	submit	' box before clicking	Subn	nit
elected'. You ca	nnot undo thi	is operation	once sub	mitted.					
lore informatio	n on the McC	loud Remed	v						
fore informatio		iouu nemeu	-7-						
Member Name ᅌ	Date of Birth	Payroll Ref	Due By	Status 🔥	Final Pay (£)	6	Final Pay Date	6	Ready to submit?
Member Name ᅌ	Date of Birth 01-01-1950	Payroll Ref	Due By	Status 🔨 Due	Final Pay (£)	0	Final Pay Date Please Select	6 ~	
Member Name ᅌ		Payroll Ref			Final Pay (£)	6			submit?

McCloud Final Pay Submission page

The screen will show all members that have been identified as eligible for the McCloud remedy.

### Submitting Final Pay Data for a Member

A Task will appear on the **Payroll Dashboard**, and an email will be sent, to let you know there are members eligible for the McCloud remedy that need their Final Pay submitting.

### Tasks

Task Name	Status	
Provide Final Pay for members eligible for McCloud remedial action	Due	0

### **Payroll Dashboard**

To process those members, select the Task, enter the member's Final Pay, Final Pay date and tick the **Ready to submit?** checkbox. You can sort the data within the table by **Member Name** or task **Status** by selecting the column header.


Member Name ∧	Date of Birth	Payroll Ref	Due By	Status ᅌ	Final Pay (£)	0	Final Pay Diste	6	Ready to submit?
	01-01-1950		04-07-2022	Due	38000.00		31-12-2014	~	
	01-01-1950		04-07-2022	Due	38000.00		31-12-2014	~	

### **Final Pay Submission**

The three Final Pay date options that are provided by default are calculated from the dates the member reaches 63, 64 or 65 years of age. The Final Pay date should be the pay figure on the eve of the member's 65<sup>th</sup> birthday but pay from the previous two years can be used if the pay is higher.



When you are ready to submit the member's Final Pay information, you can select the **Submit Selected** button.



### **Final Pay Submission**

You will then see a list of any submitted members in the **Submitted McCloud Final Pay** table. Final Pay

ay Date 🚯
14

Submitted McCloud Final Pay table

### **Overdue Tasks**

A Task becomes overdue if the member's Final Pay has been due for 28 days and has not been submitted.

If a Task is overdue, then it will show up in the **Tasks** list with a **Status** of *overdue*. You can use the **McCloud Final Pay Submission** table to view and sort by overdue Tasks. An email will be sent to you if you have the McCloud Final Pay role to notify you that a Task is now overdue.

Tasks		
Task Name	Status	
Provide Final Pay for members eligible for McCloud remedial action	Overdue	
		_

### Payroll Dashboard

How to get i-Connect reports and respond to ad-hoc requests for information v5

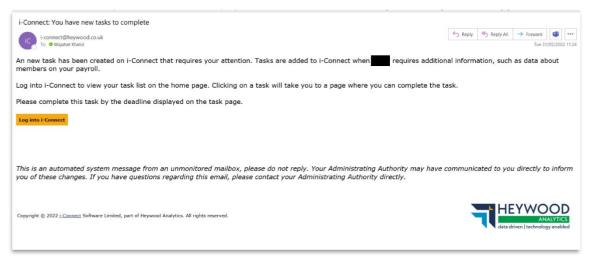


iter each memb	ers' final pay a	mount in the	Final Pay c	olumn and c			box before clicking				
lected'. You car		•		nitted.							
More information on the McCloud Remedy											
ember Name 🔷	Date of Birth	Payroll Ref	Due By	Status 🔨	Final Pay (£)	Ð	Final Pay Date	i	Ready to submit?		
	01-01-1955		16-06-2022	Overdue	50000.00		Please Select	~			
	01-01-1955		16-06-2022	Overdue	60000.00		Please Select	~			
	01-01-1955		16-06-2022	Overdue	70000.00		Please Select	~			

**McCloud Final Pay Submission table** 

### **Employer User Email Notifications**

If you have the McCloud Final Pay role, you will be notified by email when a new member requires their Final Pay to be captured. If more than one member becomes eligible on the same day, you will only receive a single email.

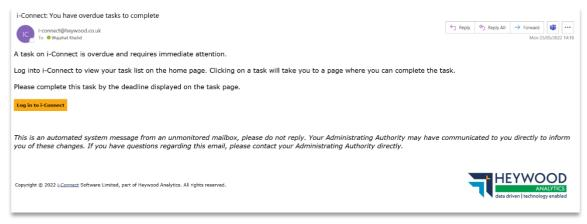


Employer task due email

You will receive an email when a member's Final Pay becomes overdue. If more than one member's Final Pay becomes overdue at the same time, you will only receive one email.

How to get i-Connect reports and respond to ad-hoc requests for information v5





Employer task overdue email

### **Final Pay Submission that Fails**


If a submission fails, then the member will be displayed in the **Submitted McCloud Final Pay** table with a status of *Failed*.

0	Final Pay Date	0	Final Pay (£)	Status	Payroll Ref	Date of Birth	Member Name 🔷
	31-12-2014		38000.00	Failed 👧		01-01-1950	
	31-12-2014		his	Falled R ssue occurred while mber's final pay data		01-01-1950	

Submitted McCloud Final Pay table

A tooltip is provided on the failed status to let you know that an Admin user has been notified of the failure.

An email will then be sent to Admin users to let them know that a submission has failed.



### Administrator failed McCloud Final Pay submission email

How to get i-Connect reports and respond to ad-hoc requests for information v5



When the Admin user logs into the **Payroll Dashboard**, a list of failed submissions is displayed.

ompleted, pleas	se ensure the me	mber is marked as com	plete.					
Member Name	Payroll Ref	Employer Name	Status	Final Pay (£)	0	Final Pay Date	0	Select
	REF1	Location	Failed	50000.00		17-05-2022		
	REF2	Location	Failed	60000.00		17-05-2022		

### Payroll Dashboard

If you are an Admin user, you will then need to manually add the Final Pay data to the **McCloud Rectification** data view in Altair and return to i-Connect to mark the member as complete. You must select which submission you have manually completed and then select the **Mark Selected as Complete** button.

This will then mark the submission as complete in the **Submitted McCloud Final Pay** table for the employer user.



# **Final Pay**

# Background

This feature enables you to provide the fund with a Final Pay figure for those employees who have pre-CARE service in the Local Government Pension Scheme.

The fund will assign you a new Leaver Final Pay role so you can submit Final Pay data. You will receive email notifications when Final Pay data is due or overdue for an eligible member.

# **Eligibility Criteria**

To determine if a leaver requires a Final Pay figure to be recorded, we check that the employee has service in the Local Government Pension Scheme that needs the employee's Final Salary Pay to calculate their retirement benefits.

# **Final Pay User Role**

You need to be assigned the correct role by an Admin user to be able to access the **Leaver Final Pay** (or **McCloud Final Pay**) screen.

# Submitting Final Pay Data for a Member

A Task will appear on the **Payroll Dashboard**, and an email will be sent, to notify you that there are members that require their Final Pay submitting. Tasks are broken down by payroll so if you have several payrolls, you may see several Tasks, one for each payroll that has one or more members requiring Final Pay to be submitted.

Employer	Payroll	Members	Task	Status
All Employers	All Payrolls	1	Provide Final Pay for members eligible for McCloud remedial action	Due
Final Pay Demo Employer	Final Pay Demo Payroll	5	Provide Final Pay for Leavers	Due
Other Employer	Other Payroll	2	Provide Final Pay for Leavers	Due

### Payroll Dashboard



To process those members, select the Task, enter the members' **Final Pay (£)** amount and **Final Pay Date,** and tick the **Ready to Submit?** checkbox. You can sort the data within the table by **Member Name** or Task **Status** by selecting the column header to make it easier to find the member you want to submit data for.

Location 🗸			0	0								
Member Name ᅌ	Date of Leaving	Payroll Ref	Location	Due By	Status 🔥	Final Pay (£)	0	Final Pay Date	0	Ready to submit?		
HEBERT, Lennon (AB102004A)	27-07-2018	DET23	A00090	23-06- 2023	Due			Please Seler	~			
SMITH, John (AA100502A)	06-07-2018	DET21	A00090	23-06- 2023	Due			Please Seler	~			
WHITE, Martin (AA100001A)	05-07-2018	REF1	A0009	23-06- 2023	Due			Please Seler	~			
POWER, Max (AA160003A)	13-07-2018	DET22	A0009	23-06- 2023	Due			Please Selec	•			
PITTS, Kyle (AA142505D)	12-07-2018	DET59	A0009	23-06- 2023	Due			Please Seler	~			

### **Payroll Dashboard**

The three **Final Pay Date** options that are provided are the end date for the last three years of service. You should record the date for the year in which the member received the highest FTE pay.

When you are ready to submit the member's Final Pay information you can select the **Submit Selected** button.

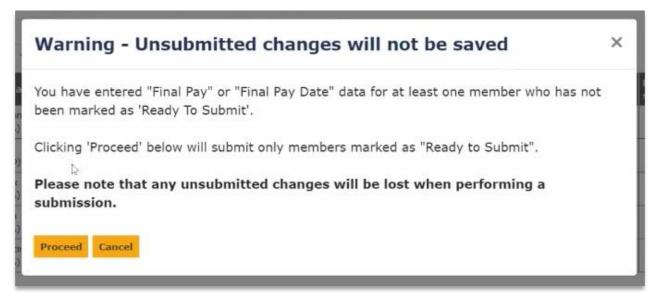
Member Name 🔷	Date of Leaving	Payroll Ref	Location	Due By	Status 🔥	Final Pay (£)	0	Final Pay Date	0	Ready to submit?
HEBERT, Lennon (AB102004A)	27-07-2018	DET23	A0009®	23-06- 2023	Due	123.00		27-07-2016	~	
PITTS, Kyle (AA142505D)	12-07-2018	DET59	00000	23-06- 2023	Due	123.00		12-07-2016	~	
POWER, Max (AA160003A)	13-07-2018	DET22	A00090	23-06- 2023	Due			Please Seler	~	0
SMITH, John (AA100502A)	06-07-2018	DET21	A0009	23-06- 2023	Due			Please Selec	~	0
WHITE, Martin (AA100001A)	05-07-2018	REF1	A0009	23-06- 2023	Due			Please Selec	~	0

### Payroll Dashboard

If data has been entered for a member's Final Pay, but the **Ready to Submit?** checkbox isn't ticked, you will receive a warning message stating that unsubmitted changes will not be saved.

How to get i-Connect reports and respond to ad-hoc requests for information v5





### Unsubmitted changes warning message

Once submitted, i-Connect will take you through the **Submission Processing** screen for a Final Pay submission.

Latest Uplo	ad							
() Submission p	rocessing	started.						
Below is a summar	y of the lat	est file subr	mission to I-Conn	ect for the sele	cted payroll.			
File Name	Period E	nd Date	Expected Submission Date Submission Date		ate	Submission Type	Status	
final pay submission	01-09-201	8	01-09-2018		09-06-2023 14:33:14		Leaver Final Pay	Submitted
Submitted By User: de	emoUserFinalP	ау					Processed By User:	demoUserFinalPay
Events	Total	Pending	Submitted	Completed	Failures	Errors	Suppressed	Progress
Leaver Final Pay	2	2	0	0	0	0	0	
	N							1 223

### Submission Processing screen

When the submission has finished, the **Progress** bar will turn green, and the **Status** is shown as *Complete*.

ad							
of the lat	est file subn	nission to i-Conn	ect for the selec	cted payroll.			
Period E	nd Date	Expected Submission Date		Submission Date		Submission Type	Status
01-09-201	18	01-09-2018		09-06-2023 14:33:14		Leaver Final Pay	Complete
moUserFinalPi	ау					Processed By User:	: demoUserFinalP
Total	Pending	Submitted	Completed	Failures	Errors	Suppressed	Progress
2	0	0	2	0	0	0	2
	y of the lat Period E 01-09-201 moUserFinalP Total	v of the latest file subn Period End Date 01-09-2018 moUserFinalPay Total Pending	y of the latest file submission to I-Conn Period End Date Expected Submi 01-09-2018 01-09-2018 moUserFinalPay Total Pending Submitted	y of the latest file submission to i-Connect for the select Period End Date Expected Submission Date 01-09-2018 01-09-2018 moUserFinalPay Total Pending Submitted Completed	Period End Date     Expected Submission Date     Submission I       01-09-2018     01-09-2018     09-06-2023 14:       moUserFinalPay     Total     Pending     Submitted     Completed     Failures	Y of the latest file submission to i-Connect for the selected payroll.       Period End Date     Expected Submission Date     Submission Date       01-09-2018     01-09-2018     09-06-2023 14:33:14       moture: FinalPay       Total     Pending     Submitted     Completed     Failures     Errors	y of the latest file submission to i-Connect for the selected payroll.           Period End Date         Expected Submission Date         Submission Date         Submission Type           01-09-2018         01-09-2018         09-06-2023 14:33:14         Leaver Final Pay           moUserFinalPay         Pending         Submitted         Completed         Failures         Errors         Suppressed

#### **Submission Processing screen**



Selecting the links will show the corresponding events.

All Events	Breakdown - All			
2 events have be	en detected for the following me	embers:		
		Charless		± Export to CSV
NI Number	Payroll Reference	Status	Error	Additional Information
NI Number AA142505D	DET59	COMPLETE	Error	Additional Information



## **Overdue Tasks**

i-Connect will check for members whose Final Pay data has now become overdue (after 14 days) daily. If a member or members are identified as being overdue, you will receive an email notification. Only one email will be sent per day regardless of the number of members identified as overdue.

Overdue Tasks will display as *Overdue* and, when you navigate to the **Tasks List** table, you will be able to view and sort by overdue Tasks.

Employer	Payroll	Members	Task	Status	
All Employers	All Payrolls	1	Provide Final Pay for members eligible for McCloud remedial action	Due	•
Final Pay Demo Employer	Final Pay Demo Payroll	2	Provide Final Pay for Leavers	Due	0
Other Employer	Other Payroll	2	Provide Final Pay for Leavers	Overdue	6

Member Name 🔷	Date of Leaving	Payroll Ref	Location	Due By	Status 🔨	Final Pay (£)	•	Final Pay Date	•	Ready to submit?
SMITH, Lee (PG743953A)	05-11-2023	GGG51	A0006	22-06- 2023	Overdue			Please Seler	~	0
MARTIN, James (PG743953B)	05-11-2023	GGG52	A0006	22-06- 2023	Due			Please Selec	~	

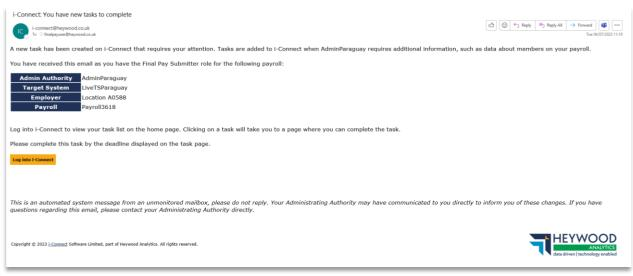
Final Pay Tasks

# **Employer User Email Notifications**

If you have the **Final Pay Submitter** role, you will be notified by email when a member requires their Final Pay to be captured. If multiple members require pay, you will only receive a single email.

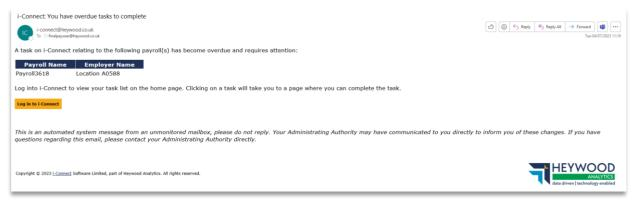
How to get i-Connect reports and respond to ad-hoc requests for information v5





Employer user new tasks to complete email

When a member's Final Pay becomes overdue, another email notification will be sent. If more than one member's Final Pay becomes overdue at the same time, you will only receive one email.



Employer user overdue tasks to complete email

### **Payroll Submission History**

Final Pay submissions are shown in the **Payroll Submission History**.

### **Payroll Submission History**

This page shows the history of file uploads for the selected payroll.

File Name	Period End Date	Expected Submission Date	Submission Date	Submission Type	Status	
final pay submission	01-01-2024	01-01-2024	08-06-2023 10:36:58	Leaver Final Pay	Complete	~
ThreeMembers.csv	01-12-2023	01-12-2023	08-06-2023 10:35:31	Payroll Upload	Complete	~
ThreeMembers.csv	01-12-2023	01-12-2023	08-06-2023 10:34:51	Member Employment Checking	Complete	~
ThreeMembers csv	01-11-2023	01-11-2023	08-06-2023 09:01:28	Payroll Unload	Complete	~

**Payroll Submission History screen** 

How to get i-Connect reports and respond to ad-hoc requests for information v5



# Want to Know More?

Look at these guides:

- i-Connect User Management Guide
- i-Connect File Upload Guide
- i-Connect Online Return Guide
- i-Connect Onboarding Guide



# Appendix 1 - Contributions Reconciliation Report

# **Report Fields**

Below is a breakdown of all fields in the **Contributions Reconciliation Report**.

Column Ref	Column Title	Description	Existing / New	Calculated or Submitted Value	Calculation	Example Input
A	Scheme	Identifying reference number of the scheme within the fund	Existing	Submitted		1
В	Employer	Name of the Employer	Existing	Submitted		Employer Name
с	MPP Employer	Name of the MPP acting for the Employer	Existing	Submitted		
D	Payroll	Identifying reference number of the Employer Payroll	Existing	Submitted		AAAA-BB01
E	Payroll Period	End date of the Payroll Period in question	Existing	Submitted		30/09/2021



Column Ref	Column Title	Description	Existing / New	Calculated or Submitted Value	Calculation	Example Input
F	Date Uploaded	Date submission was successfully sent to Altair	Existing	Submitted		24/09/2021
G	Members Submitted	Number of Members on the submission	Existing	Submitted		113
Η	Members Omitted	Number of Omitted Members (included in the submission but no data change and no leaver event)	Existing	Submitted		0
1	Pens Pay (Period)	Total amount of Pensionable Pay for all Members for the Payroll Period)	Existing	Submitted		227534.72
J	Main CARE (YTD)	Combined Total of Employee and Employer Main CARE Contributions for the Year to Date	Existing	Submitted		1326366.93



Column Ref	Column Title	Description	Existing / New	Calculated or Submitted Value	Calculation	Example Input
К	50/50 CARE (YTD)	Combined Total of Employee and Employer 50/50 CARE Contributions for the Year to Date	Existing	Submitted		12245.65
L	EE Main (Period)	Total amount of Employee Contributions (Main) for the Payroll Period	Existing	Submitted		14773.51
М	EE 50/50 (Period)	Total amount of Employee Contributions (50/50) for the Payroll Period	Existing	Submitted		66.33
Ν	ER (Period)	Total amount of Employer Contributions for the Payroll Period	Existing	Submitted		38659.03
0	EE Main (YTD)	Total amount of Employee Contributions (Main) for the Year to Date	Existing	Submitted		87051.12



Column Ref	Column Title	Description	Existing / New	Calculated or Submitted Value	Calculation	Example Input
P	EE 50/50 (YTD)	Total amount of Employee Contributions (50/50) for the Year to Date	Existing	Submitted		397.98
Q	ER (YTD)	Total amount of all Employer Contributions for the Year to Date	Existing	Submitted		227564.13
R	APC SC (Period)	Total amount of shared cost Additional Pension Contributions for the Payroll Period	Existing	Submitted		0
S	APC EE (Period)	Total amount of Employee Additional Pension Contributions for the Payroll Period	Existing	Submitted		0
Т	APC SC (YTD)	Total amount of shared cost Additional Pension Contributions for the YTD	Existing	Submitted		0



Column Ref	Column Title	Description	Existing / New	Calculated or Submitted Value	Calculation	Example Input
U	APC EE (YTD)	Total amount of Employee Additional Pension Contributions for the YTD	Existing	Submitted		0
V	AVCs (YTD)	Total amount of Employee Additional Voluntary Contributions for the YTD	Existing	Submitted		5198.88
W	Add Conts (YTD)	Total amount of Employee Additional Contributions (Added years / Additional Regular Contributions) made for the Year to Date	Existing	Submitted		0
×	ER Tot Cont %	Employer Contribution Rate (overall)	New Column	Either	PR + SR - IHLI	17
Y	ER Primary %	Employer Primary Contribution Rate	New Column	Submitted		16



Column Ref	Column Title	Description	Existing / New	Calculated or Submitted Value	Calculation	Example Input
Z	ER Secondary %	Employer Secondary Contribution Rate	New Column	Submitted		1
AA	IHLI %	III Health Liability Insurance Discount Rate	New Column	Submitted		0
AB	ER Calculated (Period)	Total Projected Employer Contributions for the Payroll Period	New Column	Calculated	Pens Pay (Period) / 100 * ECR	38680.90
AC	DIFF	Difference between Projected and Submitted Employer Contributions for the Payroll Period	New Column	Calculated	ER Calculated (Period) - ER (Period)	21.87
AD	PRV Amt	Amount of Primary Contributions	New Column	Calculated	Pens Pay (Period) / 100 x PR	36633.09
AE	SRV Amt	Amount of Secondary Contributions	New Column	Calculated	Pens Pay (Period) / 100 x SR	2047.81



Column Ref	Column Title	Description	Existing / New	Calculated or Submitted Value	Calculation	Example Input
AF	SC Annual	Total Secondary Contribution Payment set for the Scheme Year	New Column	Submitted		56300.00
AG	SC (period)	Secondary Contribution Payment Amount expected for the Payroll Period	New Column	Calculated	SC Annual /12	4691.67
АН	Tot ER Payment (period)	Total Employer payment expected for the Payroll Period	New Column	Calculated	SC Period + ER (Period)	43350.70